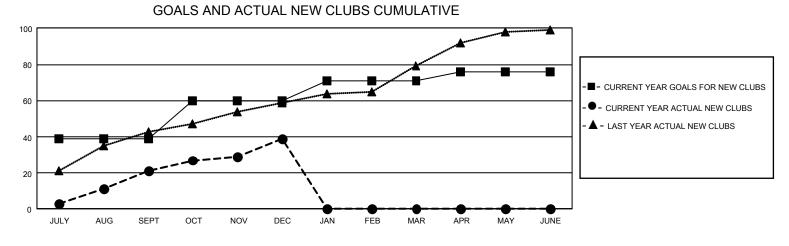


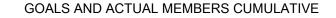
GAT MONTHLY MEMBERSHIP PROGRESS REPORT Result

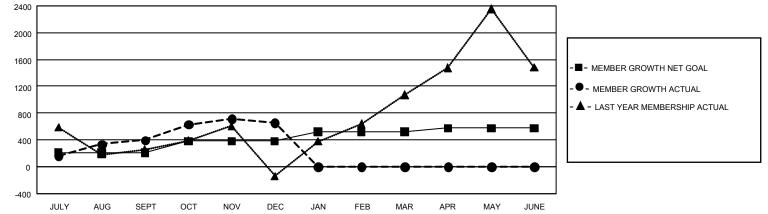
GMT Constitutional Area 6, Group C

REPORT DOES NOT INCLUDE CLUBS IN UNDISTRICTED AREAS.

Clubs				Members			
RESULTS FOR 2022-2023				RESULTS FOR 2022-2023			
QUARTER	NEW CLUB GOAL	NEW CLUBS	DROPPED CLUBS	QUARTER	EMBER GROWTH NET GOAL	MEMBER GROWTH ACTUAL	DROPPED MEMBERS ACTUAL (including transfers)
JULY/AUG/SEPT	117	21	1	JULY/AUG/SEP	т 209	1,043	555
OCT/NOV/DEC	63	18	12	OCT/NOV/DEC	173	859	561
JAN/FEB/MAR	33	0	0	JAN/FEB/MAR	139	0	0
APR/MAY/JUNE	15	0	0	APR/MAY/JUNE	53	0	0







DROPPED CLUBS: 13		269 CLUBS OF 740 ADDED 1	GENDER DISTRIBUTION		
		OR MORE NEW MEMBERS	MALE	15,518 (76.81%)	
L			FEMALE	4,685 (23.19%)	
DROPPED MEMBERS			NON BINARY	0 (0.00%)	
DECEASED	11		PREFER NOT TO ANSWER	1 (0.00%)	
CLUB CANCELLED OTHER	251 856	CLICK HERE FOR	TOTAL FAMILY UNIT MEMBERS 10,9		
TOTAL	1,118	<u>CUMULATIVE MEMBERSHIP</u> <u>DATA</u>	FAMILY MEMBERS PAYING HAI	lf DUES 7,750	